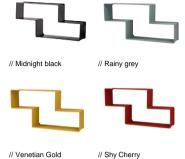


Designed by Mathieu Matégot

PRODUCT



COLOURS









DESCRIPTION

Mathieu Matégot creates his legendary pieces in 1950s. The three-legged Nagasaki Chair is Matégot's best known piece. The bookshelf is made of perforated metal sheet and welded on square rods. Besides the bookshelf the collection consists of Nagasaki chair, Nagasaki stool, Kangourou sofa table, Coatrack Demon shelves, Trolley, Copacabana collection and Coffee table.

VERSION

RAL codes are indicative

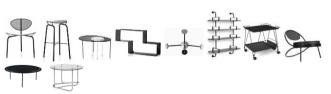
- Midnight Black // RAL 9011 / gloss level 10
- -Rainy Grey // NCS S 5005-B80G / gloss level 10
- Yellow // RAL 1018 / gloss level 30
- Venetian Gold // NCS 2060-Y10R / gloss level 10
- Shy Cherry // RAL 3013 / gloss level 10 $\,$
- White Cloud // RAL 9001 / gloss level 10 - Dusty Green // RAL 150 60 20 / gloss level 10
- Dusty Green // RAL 150 60 20 / gloss level 10
 Rose // RAL 040 80 10 / gloss level 10
- Sand //RAL 075 70 20 / gloss level 10

SERIE

Order item - look for part number in the pricelist.

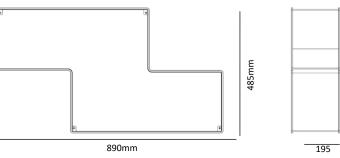
The series consists of the following:

Nagasaki chair, Nagasaki stool, Kangourou table, Dedal shelf, Coat rack, Demon shelf, Trolley, Copacabana chair, Copacabana table



SHELF MEASUREMENTS

22-01-2018



MEASUREMENT - H X W X D MM

Height: 485 mm Width: 890 mm Depth: 195 mm

FACTS

WEIGHT ITEM 4,4kg

MAXIMUM LOAD OF THE SHELF

20 kg

PACKAGING TYPE Cardboard box

PACKAGING MEASUREMENT - L X W X H MM L: 910 W: 520 H: 215 MM

WEIGHT PACKAGING - MATERIAL TYPE
- Delivery note: 15 q

- Cardboard outerbox, FEFCO quality EB85BB: 1200 g

- LD-EPS foam protector: 400 g

WEIGHT PACKAGING - TOTAL 1,6 kg

NUMBER OF PARCELS

1 pcs.



ACCESSORIES

- Mount kit // ø8 mm wall plugs / ø5x40mm PZ brass screws.

CLEANING AND MAINTENANCE

- For dusting and light cleaning of the metal surface and frame use a soft, dry cloth. For further cleaning, use a soft cloth that is firmly wrung in clean water for gently wiping the surface, and then immediately use a dry cloth to wipe the surface again. If more thorough cleaning is necessary, use a mild detergent or washing-up liquid dissolved in water on a firmly wrung cloth. Afterwards, repeat the process with clean water as described above. Polish with a soft cloth after wiping.

Do not use materials for maintenance that:

 Contain abrasive agents.
 Are basic, acidiferous or organic.

For the best maintenance of the product, protect it against sunlight and heat, and try to keep it away from moisture, grease and other dirt.
Furthermore, protect the surfaces against sharp objects and other that might scratch.

ENVIRONMENT

Parts can be separated and sorted for recycling.