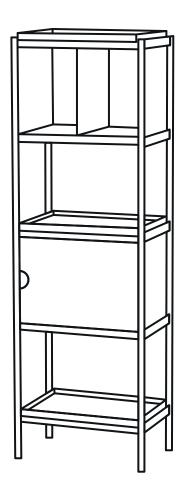
POLSPOTTON

instruction manual



Toss Tall Cabinet

design by POLSPOTTEN studio 300-040-022,023,024

"

Thank you for choosing a POLSPOTTEN product.

To ensure safe and satisfactory use of this product, please carefully read the below instructions beforehand.

general information

This cabinet is made of steel, with different metal shelves.

The frame and shelves are powder coated.

The cabinet is made for indoor use only.

care instructions

- Clean by wiping with a damp cloth and immediately wipe dry with a soft dry cloth.
- Avoid contact with abrasive, alcohol and solvent based substances or cleaning agents, they can damage the surface.
- The use of furniture polish or sprays is neither necessary nor recommended.
- Do not strike with hard or sharp items.

safety note

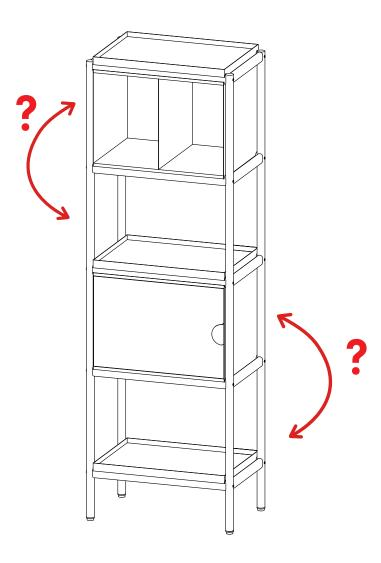
- Always completely lift the furniture when moving it. Handle and move it with care as improper handling may cause damage or injury.
- Heavy/larger furniture pieces should be moved by two persons.
- Ensure the furniture is always placed level on its legs.
- Do not stand, climb or jump on the furniture.
- Please keep these instructions for future reference.

Toss Cabinet done! Or not?

"

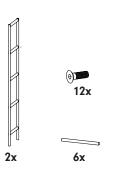
The Toss Cabinet is designed in a way to give you the possibility to rearrange the shelves and storage cubes to your own preference .

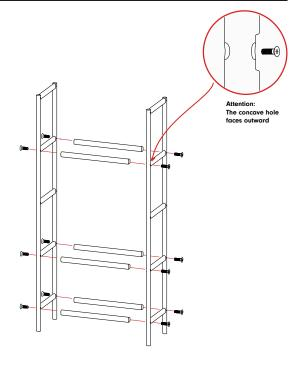
Give it a try!



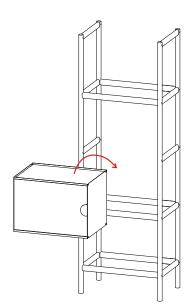


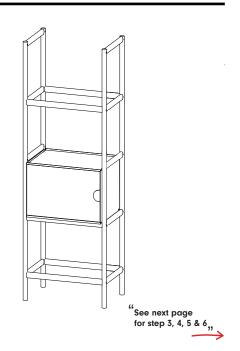
"Do NOT tighten al the bolts to full tention, the beams need to be able to move a little bit.,

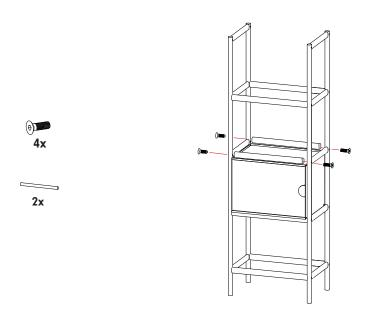




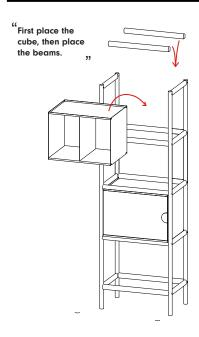
step 2

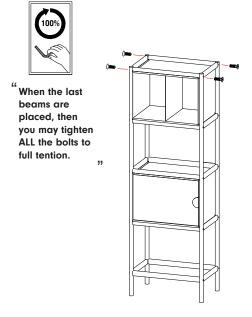




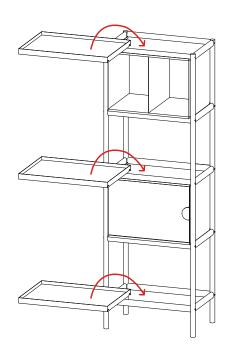



step 4 & 5





components & parts







20x M6 bolt

1x Allen Key

